

Table of contents

- z Introduction
- 3 Facts and figures
- 4 .pl domain names active in DNS

Domains in .pl domain registry

Transfers

Renewal of a domain name for a consecutive billing period

- Domain names released from the .pl domain registry
- New names in the .pl domain registry
- 10 Registrants of .pl domain names

Registrants in the .pl domain registry

Place of residence of .pl domain name registrants

12 Additional services of .pl domain registry


DNSSEC

IDN

Options

15 Registrars of .pl domain names

NASK Partner Programme



Introduction

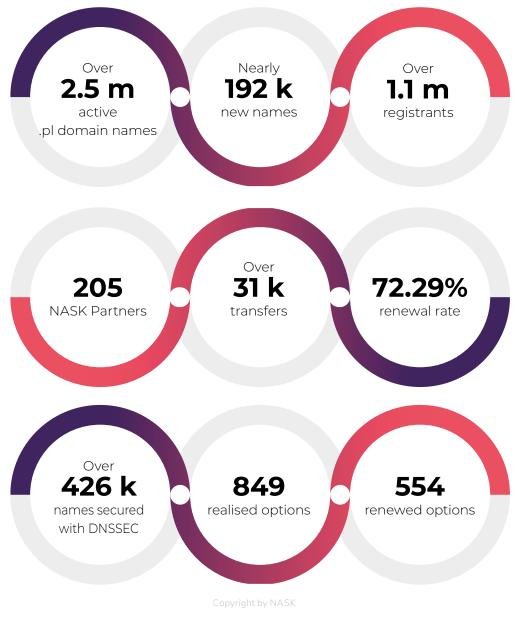


Jarosław Olchawski
Deputy Director of .pl Domain Registry

At the end of the fourth quarter of 2023, in the .pl domain name registry 2 546 407 domain names active in DNS were maintained, by 17 598 more compared to the previous quarter. The number of .pl domain name registrants increased by 5 942, and at the end of December amounted to 1 131 332. 191 780 domain names were registered, by 19 383 more compared to the preceding quarter.

In the discussed period, there was an increase in the number of renewals. 437 666 names were renewed, 28 602 more than in the previous quarter. The renewal rate increased by 0.02 p.p. reaching 72.29% at the end of December. An increase in the number of transfers can also be observed. Compared to the previous quarter, 2 159 more transfers between the registrars were carried out. In the fourth quarter of 2023, the .pl domain name registry cooperated with 205 registrars from 23 countries. As compared to the previous quarter, 2 new Partners were gained.

More data from **Q4 2023** can be found in the report from the .pl domain registry. I invite you to read the report!

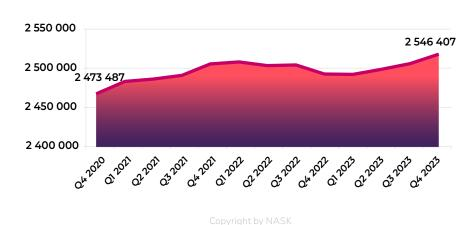






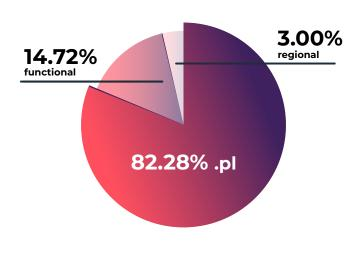
Domains in .pl domain registry

Number of .pl domain names in DNS



In the .pl domain registry at the end of December 2023, **2 546 407** names active in DNS were maintained. Compared to the third quarter, the number increased by **17 598** names.

Number of domain names active in DNS as divided into the type of zone, Q4 2023

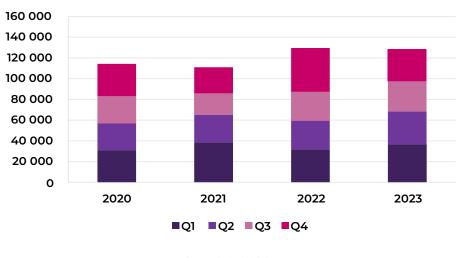


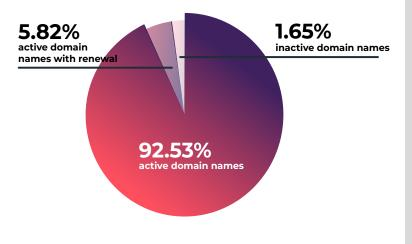
Convright by NASI

In the analyzed period, the number of names active in DNS and maintained directly in the .pl domain increased by **17 265**, and at the end of the quarter amounted to **2 095 051**. The number of names in functional domains increased by **2 481** and at the end of the quarter amounted to **374 944**. The number of names in regional domains decreased by **2 148** and at the end of the quarter amounted to **76 412**.

Transfers

Number of .pl domain name transfers Division of transfers, Q4 2023





From the beginning of October to the end of December 2023, 31 394 transfers of .pl domain name service were carried out, **341** daily average.

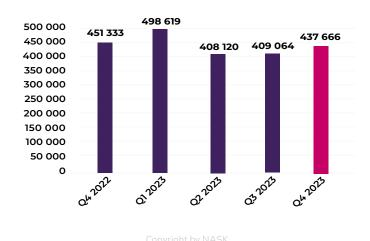


2 3 4 7 transfers with renewal in Q4 2023

of which 519 after the end of the previous billing period

Renewal of a domain name for a consecutive billing period

Number of renewed .pl domain names



Structure of renewed .pl domain names, Q4 2023



Renewal rate of .pl domain names



Copyright by NASI

At the end of the fourth quarter of 2023, the renewal rate amounted to **72.29%**. It increased by **0.02 p.p.** compared to the third quarter.



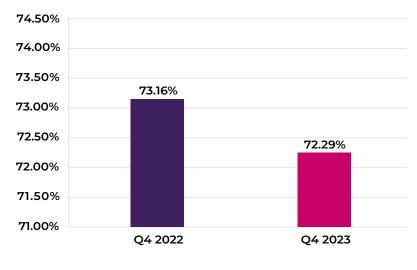


437 666 renewals in Q4 2023

For **3 816** names the end of the billing period was postponed by an individually defined number of days.

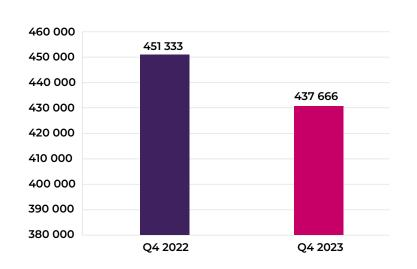
Renewal of a domain name for a consecutive billing period

Renewal rate of .pl domain names (year-on-year)



Copyright by NASK

Number of renewed .pl domain names (year-on-year)



Copyright by NASK

by 0.87 p.p.

decreased the percentage of renewals, as compared Q4 2023 to O4 2022

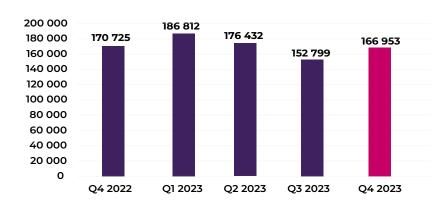
by 3.03% fewer names were renewed in Q4 2023 than in O4 2022



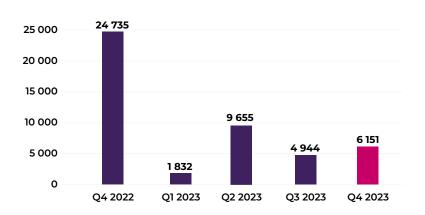
Domain names released from the .pl domain registry

Number of .pl domain names released due to lack of renewal

Number of .pl domain names released after previous deletion



ght by NASK Copyright by NAS



166 953

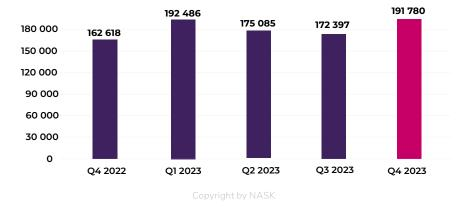
domain names
released due
to lack of renewal

6 151
domain names
released after
previous deletion

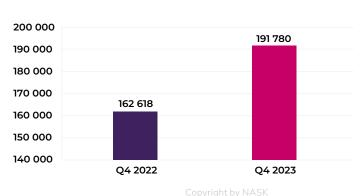


New names in the .pl domain registry

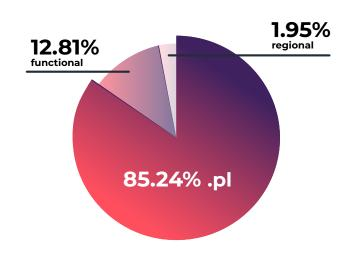
Number of .pl domain name registrations



Number of .pl domain name registrations (year-on-year)



.pl domain name registrations as divided into a type of zone, Q4 2023



Copyright by NASK

In the fourth quarter of 2023, **191 780** .pl domain names were registered, over **19** thousand more than in the preceding quarter.





2 085
daily average
number of
pl domain name
registrations

by 18% more .pl domain names were registered in Q4 2023 than in Q4 2022

Registrants of .pl domain names

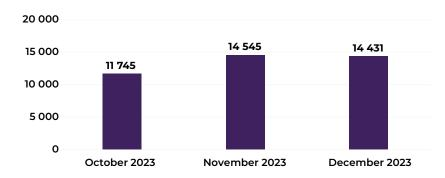
Registrants in the .pl domain registry

Division of .pl domain name registrations for the type of registrant, Q4 2023



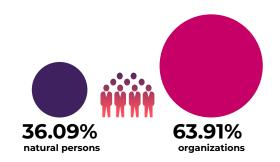
Copyright by NASK

Number of changes of .pl domain name registrants, Q4 2023



At the end of December 2023, the .pl domain registry had **1 131 332** unique registrants. In the fourth quarter of 2023, **5 942** entries concerning registrants were added to the registry.

.pl domain names, active in DNS, as divided into the type of registrant, Q4 2023



2.25 .pl domain names fell for one registrant on average.

There were

40 721

changes of .pl domain name registrants.

64.16%

of registrants were organizations,

and **35.84%**

were natural persons.

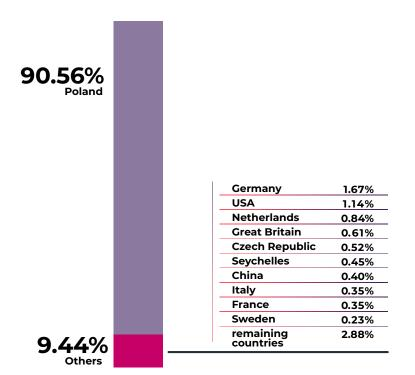
Copyright by NASk

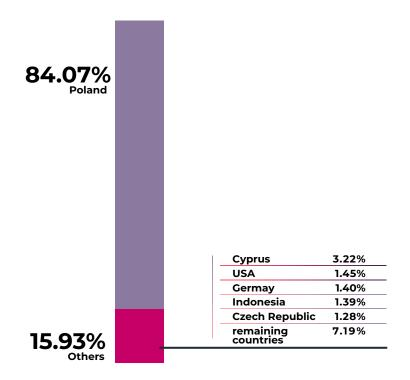
Copyright by NASK

Registrants of .pl domain names

Place of residence of .pl domain name registrants

Division of .pl domain names active in DNS for a registrant's country, Q4 2023 Division of .pl domain name registrations for a registrant's country, Q4 2023

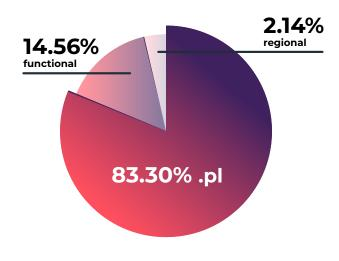




Additional services of .pl domain registry

DNSSEC

.pl domain names secured with DNSSEC as divided into a type of zone, Q4 2023



Copyright by NASK

At the end of the fourth quarter of 2023, there were 426 023 names secured with the DNSSEC protocol, with 83.30% thereof directly in the .pl domain, 14.56% in functional domains, and 2.14% in regional names of the .pl domain registry.

Number of the .pl domain names secured with DNSSEC



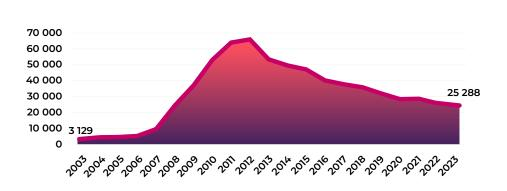
Copyright by NASK



Additional services of .pl domain registry

IDN

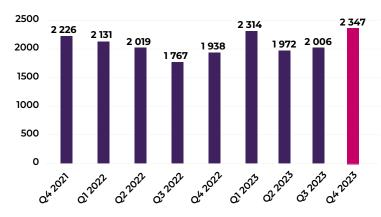
Number of .pl IDNs active in DNS



Copyright by NASK

At the end of the fourth quarter of 2023, in the .pl domain name registry, **25 288** names with national diacritic signs (IDN) were registered, which constituted **0.99%** of all .pl domain names active in DNS.

Number of registrations of .pl IDNs



Copyright by NASK



Additional services of .pl domain registry

Options

Number of WLS registrations



Copyright by NASK

In the fourth quarter of 2023, **2 470** agreements on option for registration of a .pl domain name were concluded, and **554** were renewed for a consecutive 3-year period.

849 existing option agreements were completed with a domain name being provided for registration.

Since the launching of the service of option for registration, over **281 k** agreements have been concluded, **42.87%** thereof being completed with the provision of a .pl domain name for registration.



Registrars of .pl domain names

NASK Partner Programme

Division of Partners for their place of residence, Q4 2023



Copyright by NASK

Division of .pl domain names for Partner's registered office, Q4 2023



Copyright by NASK

132 registrars, servicing totally nearly 1.6 million .pl domain names, had their registered offices in Poland. 49 registrars, seated in other European countries, were handling over 588 thousand .pl domain names, whereas 24 registrars from outside of Europe were operating over 371 thousand .pl domain names.



At the end of December 2023, **205** registrars from **23** countries participated

in the NASK Partner Programme.

