

Table of contents

- z Introduction
- Facts and figures
- 4 .pl domain names active in DNS

Domains in .pl domain registry

Transfers

Renewal of a domain name for a consecutive billing period

- 7 Domain names released from the .pl domain registry
- 8 New names in the .pl domain registry
- 9 Registrants of .pl domain names

Registrants in the .pl domain registry

Place of residence of .pl domain name registrants

Additional services of .pl domain registry

DNSSEC

IDN

Options

14 Registrars of .pl domain names

NASK Partner Programme





Jarosław Olchawski

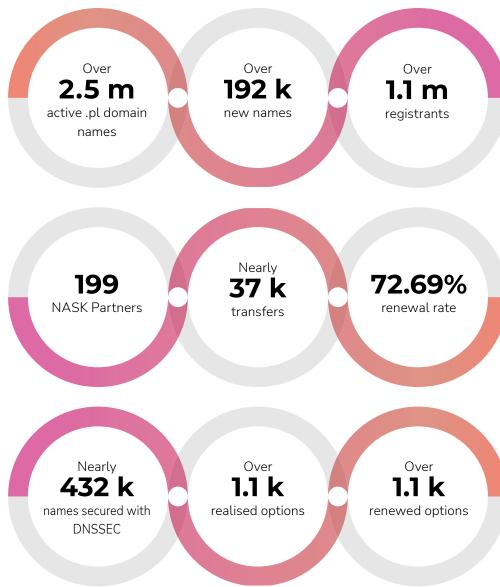
Deputy Director of .pl Domain Registry

Dear Readers,

In the first quarter of 2023, 192 486 names were registered, which was nearly 30 thousand more than in the preceding quarter. The number of names existing in the .pl domain registry was maintained at a similar level as in the previous quarter and amounted to 2 509 625. From January to the end of March 2023, there were over 4.5 thousand new domain name registrants, and their total number increased to 1 116 889. Nearly 499 thousand domains were renewed by registrants for the next

More data from Q1 2023 can be found in the report from the .pl domain

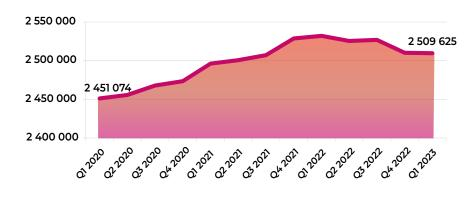
billing period, and the renewal rate stood at 72.69%. registry. We invite you to read the report! https://dns.pl/en/become_registrar_domain_pl



.pl domain names active in DNS

Domains in .pl domain registry

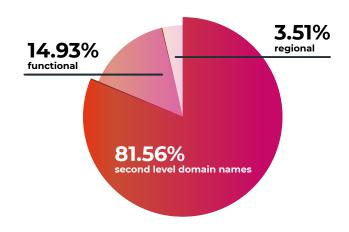
Number of .pl domain names in DNS



Copyright by NASK

At the end of the first quarter of 2023, in the .pl domain registry, **2 509 625** names active in DNS were maintained, which was **631** fewer than in the previous quarter.

Number of domain names active in DNS as divided into the type of zone, Q1 2023

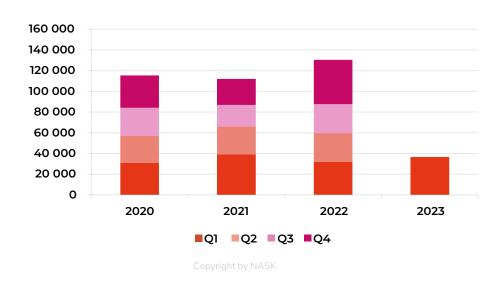


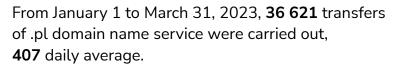
.pl domain names active in DNS

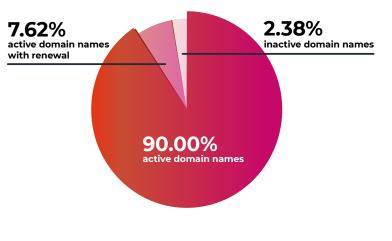
Transfers

Number of .pl domain name transfers

Division of transfers, Q1 2023





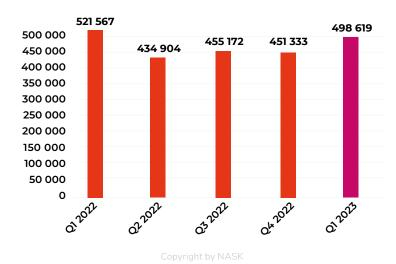




.pl domain names active in DNS

Renewal of a domain name for a consecutive billing period

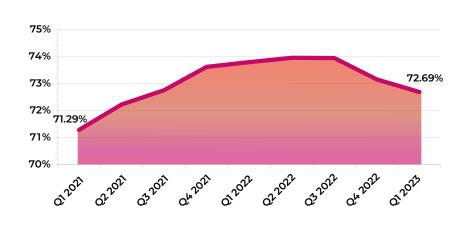
Number of renewed .pl domain names



Structure of renewed .pl domain names, Q1 2023



Renewal rate of .pl domain names



Copyright by NASI

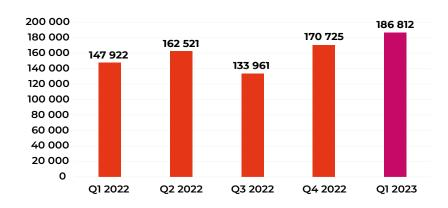
At the end of the first quarter of 2023, the renewal rate amounted to **72.69%**. It decreased by **0.47 p.p.** compared to the previous quarter.

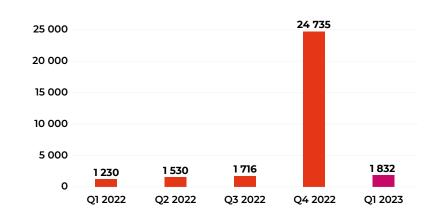


Domain names released from the .pl domain registry

Number of .pl domain names released due to lack of renewal

Number of .pl domain names released after previous deletion





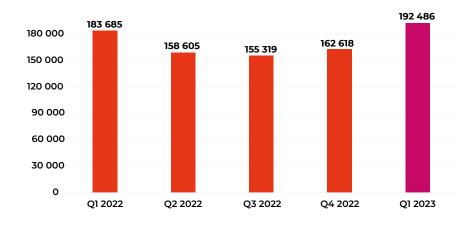
186 812 domain names released due to lack of renewal

1832 domain names released after previous deletion



New names in the .pl domain registry

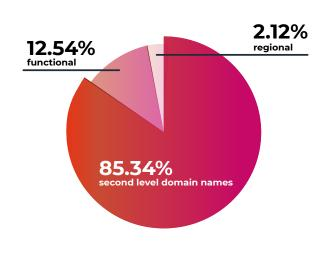
Number of .pl domain name registrations



Copyright by NASK

In the first three months of 2023, **192 486** .pl domain names were registered, nearly **30 thousand** more than in the preceding quarter.

.pl domain name registrations as divided into a type of zone, Q1 2023



Copyright by NASK



2 139
daily average
number of
pl domain name
registrations

Registrants of .pl domain names

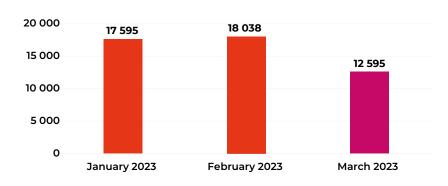
Registrants in the .pl domain registry

Division of .pl domain name registrations for the type of registrant, Q1 2023



Copyright by NASK

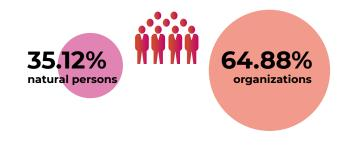
Number of changes of .pl domain name registrants, Q1 2023



At the end of March 2023, the .pl domain registry had **1 116 889** unique registrants, of which **35.49%** were natural persons and **64.51%** were organizations.

In the first quarter of 2023, **4 540** entries concerning registrants were added to the registry.

.pl domain names, active in DNS, as divided into the type of a registrant, Q1 2023



2.25 .pl domain names fell for one registrant on average

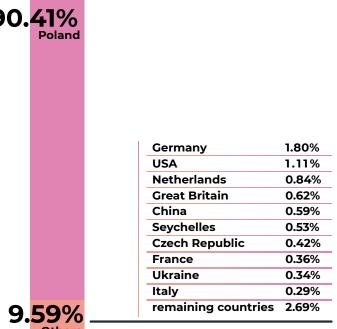
There were
48 228
changes
of .pl domain
name registrants



Registrants of .pl domain names

Place of residence of .pl domain name registrants

Division of .pl domain names active in DNS for a registrant's country, Q1 2023



		Cyprus	3.22%
		Germany	2.70%
		China	2.00%
		USA	1.59%
16.	43 %	Italy	1.46%
		remaining countri	5.46%
	Others _		

Division of .pl domain name

country, Q1 2023

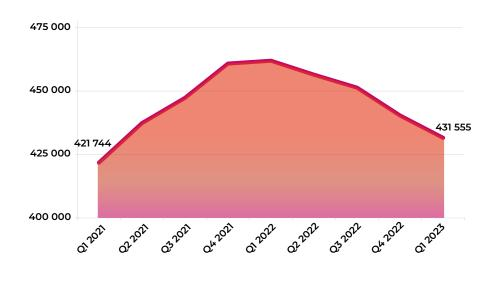
registrations for a registrant's

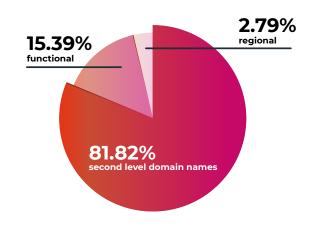
Additional services of .pl domain registry

DNSSEC

Number of the .pl domain names secured with DNSSEC

.pl domain names secured with DNSSEC as divided into a type of zone, Q1 2023



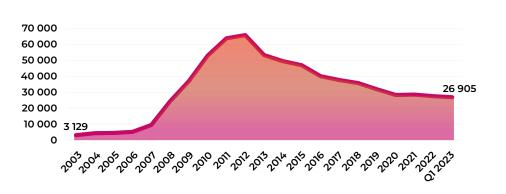




Additional services of .pl domain registry

IDN

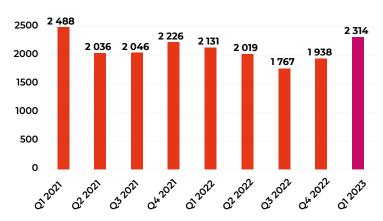
Number of .pl IDNs active in DNS



Copyright by NASK

At the end of the first quarter of 2023, **26 905** names with national diacritic signs (IDN) were registered, which constituted **1.07%** of all .pl domain names active in DNS.

Number of registrations of .pl IDNs

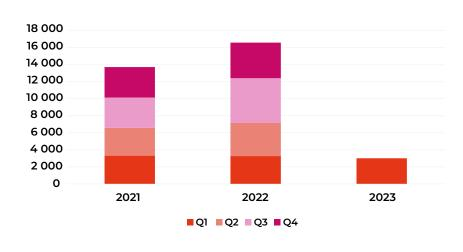




Additional services of .pl domain registry

Options

Number of WLS registrations



Copyright by NASk

In the first quarter of 2023, **3 003** agreements on option for registration of a .pl domain name were concluded, and **1 143** were renewed for a consecutive 3-year period. **1 154** existing option agreements were completed with a domain name being provided for registration.

Since the launching of the service of option for registration in 2004, nearly

274 k agreements have been concluded.

42.96% thereof being completed with the provision of a .pl domain name for registration

2004



Registrars of .pl domain names

NASK Partner Programme

Division of Partners for their place of residence, Q1 2023



Copyright by NASI

Division of .pl domain names for Partner's registered office, Q1 2023



Copyright by NASK

127 registrars, servicing totally nearly 1.6 million .pl domain names, had their registered offices in Poland. 48 registrars, seated in other European countries, were handling nearly 548 thousand .pl domain names, whereas 24 registrars from outside of Europe were operating nearly 368 thousand .pl domain names.



At the end of Q1 2023, in the NASK Partner Programme, there were participating **199** registrars from **23** countries.

